

#### FEATURES

- 4-20mA 2-wire current loop operation
- Linear or rotary position sensing
- Zero and span adjustable
- Hermetically sealed (LVDT only)
- Imperial or metric threaded core (LVDT)
- Cable assembly up to 35ft. *(optional)*

### **APPLICATIONS**

- Process industry
- Remote, oil field valve position monitoring
- Ship-board turbine throttle position control
- Paper mill head box position
- Rolling mill roller gap feedback
- Damper control on fossil fuel power plants

# **CTS-420 SERIES**

**Position Transmitter System** 

#### SPECIFICATIONS

- 4-20mA 2-wire current loop operation
- Linear stroke ranges from 0.25 to 10 inches
- Rotary version 0 to 90° range
- Wide operating temperature range
- Compact size
- Remote sensor operation up to 35 ft [10m]
- MS style hermetic connector on the sensors
- Rugged splash-proof electronics housing (optional)

**The CTS-420 Series** is a 2-wire current loop position transmitter system especially suited to measurements in process industries. Each system consists of either an HCI Series LVDT linear position sensor or an R36AS RVDT rotary position sensor, along with an electronics module which provides a 4-20mA current loop output.

The CTS-420 operates on an unregulated 10 to 36VDC supply voltage. The electronics module provides the position sensor with the required AC voltage excitation voltage and converts the AC voltage output into a smooth 4-20mA signal. The zero and span adjustment potentiometers, as well as the sensor and loop supply connection terminals, are all conveniently located on the front panel for easy installation and calibration.

The HCI LVDTs are specifically designed for the CTS-420 system. These LVDTs are constructed of stainless steel and are hermetically sealed. Like in most of our LVDTs, the HCI windings are vacuum impregnated with a specially formulated, high temperature, flexible resin, and the coil assembly is potted inside its housing with a two-component epoxy. This provides excellent protection against hostile environments such as high vibration and shock. Both the LVDT and the RVDT sensors feature an integral welded-on electrical hermetic connector.

The CTS-420 is ideal for applications where the sensor must be remotely located from the electronics (up to 35 feet away) due to environmental or space considerations. In addition, inductance and capacitance levels are well below the levels set for intrinsic safety requirements.

Also see our other 4-20mA position transmitter models; **PTS-420** (rugged housing, IP-65 LVDT), **HCT** (2-wire LVDT transmitter), **GCT** (heavy-duty gage head), and **RVIT 15-120i** (Rotary Variable Inductance Transmitter).

## PERFORMANCE SPECIFICATIONS

ELECTRICAL SPECIFICATIONS								
Parameter	CTS-420 250	CTS-420 500	CTS 420-1000	CTS-420 2000	CTS-420 4000	CTS-420 10000	CTS-420 0-90	
Transducer model	HCI 125	HCI 250	HCI 500	HCI 1000	HCI 2000	HCI 5000	R36AS	
Measurement range	0.250 [6.35]	0.500 [12.7]	1.0 [25.4]	2.0 [50.8]	4.0 [101.6]	10.0 [254]	0 to 90º	
Non-linearity, max.	±0.5% of FR ±1.5% of FR							
Temperature coefficient of sensitivity	±0.02%/ºF [±0.036%/ºC]							
Loop supply voltage	10 to 36VDC							
Output	4 to 20mA							
Output at null position	12mA (null position is defined as the mid-range position)							
Max loop resistance	595 ohms @ 24VDC (see loop resistance chart below)							
Stability	0.05% of FSO after 30 minutes warm up							
Frequency response	100Hz @ -3db							
Controls	Zero and span potentiometers, 10 turns							
ENVIRONMENTAL AND MATERIAL SPECIFICATIONS								
Operating temperature range (LVDT/RVDT)			-67°F to +300°F [-55°C to +150°C]					
Operating temperature (Electronics module)			-40°F to +200°F [-40°C to +95°C]					
Housing material (LVDT/RVDT)			AISI 400 Series stainless steel					
Electrical connections (LVDT/RVDT)			6-pin MS type connector (MIL-C-5015)					
IEC 60529 rating (LVDT)			IP68 to 1,000 PSI [70 bars] with use of proper mating connector plug					

Notes:

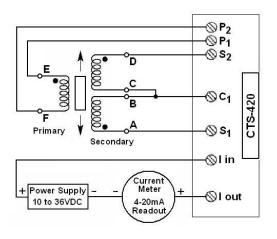
All values are nominal unless otherwise noted

Dimensions are in inch [mm] unless otherwise noted

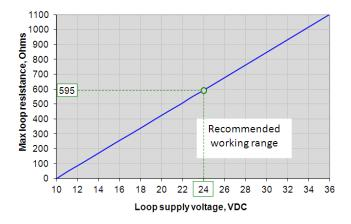
FR: Full Range is the range, end to end; FR=S for a 0 to S range

FSO (Full Scale Output): Largest absolute value of the outputs measured at the ends of the range

### WIRING SCHEMATIC & LOOP RESITANCE

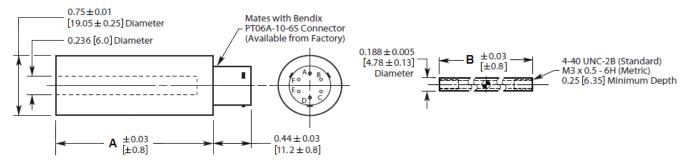


A through F: Connector pin assignments

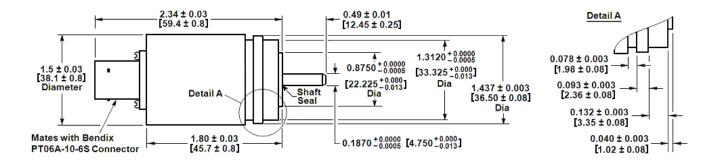


# MECHANICAL SPECIFICATIONS – LVDT, HCI SERIES

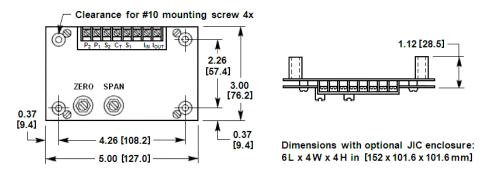
Parameter	CTS-420 250	CTS-420 500	CTS-420 1000	CTS-420 2000	CTS-420 4000	CTS-420 10000
Main body length "A"	2.50 [63.5]	3.84 [97.5]	5.03 [127.8]	7.29 [185.2]	10.68 [271.3]	19.7 [500.4]
Core length "B"	1.10 [27.9]	1.80 [45.7]	3.00 [76.2]	3.80 [96.5]	5.00 [127.0 ]	6.2[157.5]



#### MECHANICAL SPECIFICATIONS - RVDT, MODEL R36AS



### MECHANICAL SPECIFICATIONS – ELECTRONICS MODULE



Dimensions are in inch [mm]

### ORDERING INFORMATION

Description	Model	Part Number					
Transmitter system with 0.25 inch stroke LVDT	CTS-420 250	02291277-000					
Transmitter system with 0.50 inch stroke LVDT	CTS-420 500	02291278-000					
Transmitter system with 1 inch stroke LVDT	CTS-420 1000	02291279-000					
Transmitter system with 2 inch stroke LVDT	CTS-420 2000	02291280-000					
Transmitter system with 4 inch stroke LVDT	CTS-420 4000	02291281-000					
Transmitter system with 10 inch stroke LVDT	CTS-420 10000	02291282-000					
Transmitter system with 0 to 90° range RVDT	CTS-420 0-90	02291283-000					
OPTIONS							
Metric threaded core (M3 x 0.5 – 6H) LVDT	XXXXXXXX-006						
Guided core LVDT	XXXXXXXX-010						
Metric threaded, guide core	XXXXXXXX-016						
REPLACEMENT COMPONENTS							
CTS Electronics module only (without LVDT or RVDT)		04290398-000					
RVDT ±30 <sup>⁰</sup>	R36AS	02560927-000					
±0.125 inch LVDT	HCI 125	02560916-000					
±0.25 inch LVDT	HCI 250	02560917-000					
±0.5 inch LVDT	HCI 500	02560919-000					
±1 inch LVDT	HCI 1000	02560918-000					
±2 inch LVDT	HCI 2000	02560920-000					
±5 inch LVDT	HCI 5000	02560921-000					
ACCESSORIES							
Mounting block for LVDTs		04560950-000					
R-Flex Multipurpose Coupling Kit for RVDT		66530072-000					
Mating connector kit for LVDT or RVDT	PT06A-10-6S(SR)	62101011-000					
LVDT/RVDT to CTS 420 cable, PT06A-10-6S to Stripped/Tinned	(1)	04290417-000					
JIC electronics enclosure		61403006-000					
CTS Electronics module only (without LVDT or RVDT)		04290398-000					

(1) Cables are shielded, 10 foot long, and are rated 80°C [176°F] operating. Consult factory for other lengths.